

Installation Instructions

Installation Instructions



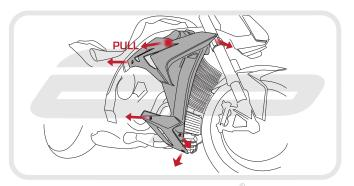
BMW S1000R 2013 RADITATOR GUARD

Product Reference - 10889

Kit Contents

- A 1 x Radiator Guard
- B 1 x Neoprene Foam

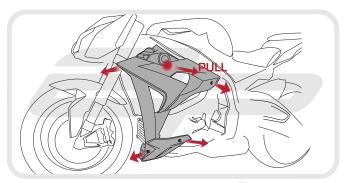








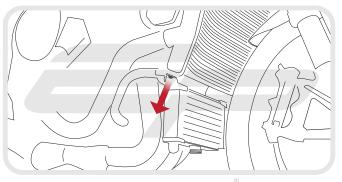








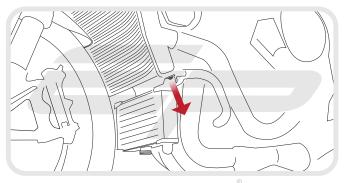






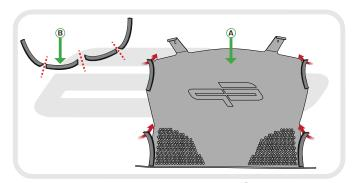






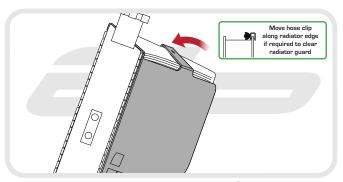






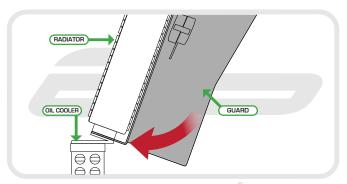






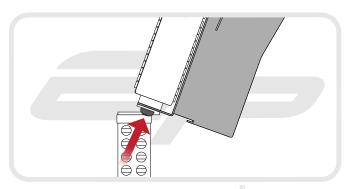






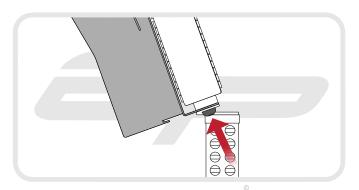
















Reverse Stages 2 - 1





Maintenance

It is recommended that periodic inspections are made to ensure that dirt and debris have not become trapped between the guard and the radiator/oil cooler. Such dirt and debris would reduce the cooling efficiency of the radiator/oil cooler





www.evotech-performance.com